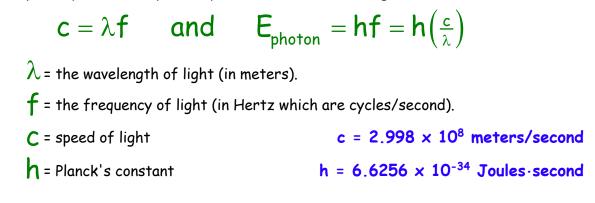
where:

THE BALMER SPECTRUM OF HYDROGEN

There are two primary relationships that you need to know about light:

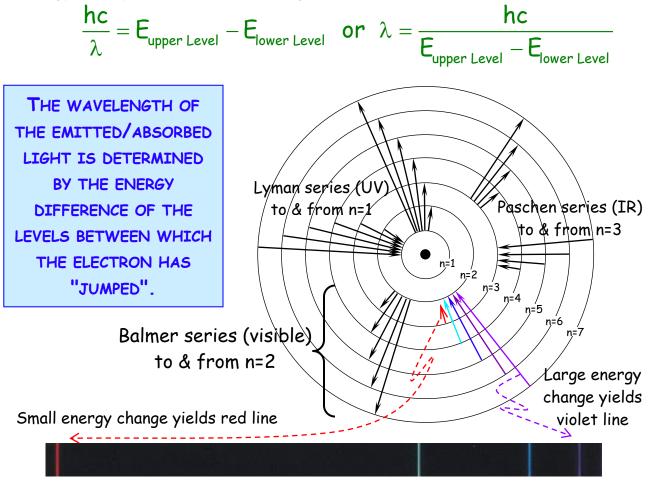


PHOTON ABSORPTION AND EMISSION BY ATOMS:

In atoms, the electrons are arranged in energy levels determined by the number of protons in the nucleus. To change energy level, an electron must absorb or emit a photon of an energy exactly equal to the difference in the energy between the two levels. Thus



The energy of the photon shown above then gives



Spring 2024

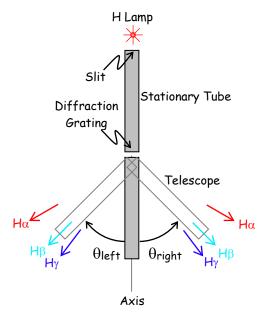
Phys 102: Astronomy

THE EXPERIMENT: MEASURING WAVELENGTH, CALCULATING ENERGY

Use a spectroscope to observe and note the positions of the Balmer lines of hydrogen. Measure the angles to within 0.5° on the left and right sides of the axis and average the values. Then take the sin of each average angle.

a)¹⁸ Find each of the three Balmer lines on both sides of the stationary tube by swinging the telescope left and right. Center the crosshair on each line and record the angles, average and sine of the average.

LINE	COLOR	ANGLE (θ)			
		left	right	average	$sin(\theta_{average})$
Ηα	Red				
Hβ	Teal				
Ηγ	Violet				



b) The relationship for the $H\alpha$ (red) line and any other line is:

$$\frac{\lambda_{\text{any line}}}{\sin \theta_{\text{any line}}} = \frac{\lambda_{\text{red line}}}{\sin \theta_{\text{red line}}} \xrightarrow{\text{through the}} \lambda_{\text{any line}} = \left(\frac{\lambda_{\text{red line}}}{\sin \theta_{\text{red line}}}\right) \sin \theta_{\text{any line}}$$

where $\lambda_{red} = 656.3$ nm.

c)¹⁰ Use your measurements of sin<0> and the wavelength of the red line to complete the following table. Be sure to use the "Wavelength (meters)" values to calculate the "Photon Energy"! (1 NANOMETER = 10⁻⁹ METER)

LINE	COLOR	TRANSITION LEVELS	WAVELENGTH (λ)	WAVELENGTH (λ)	PHOTON ENERGY (E=hc/ λ)
Ηα	Red	n=3 to n=2	656.3 nm	656.3 x 10 ⁻⁹ m	<u>3.027</u> x 10 ⁻¹⁹ Joules
Ηβ	Teal	n=4 to n=2		× 10 ⁻⁹ m	× 10 ⁻¹⁹ Joules
Ηγ	Violet	n=5 to n=2		× 10 ⁻⁹ m	× 10 ⁻¹⁹ Joules

d)² Compare these values the standard values below and discuss the accuracy of your measurements. How could your measurements be improved?

LINE	Color	λ (nm)	E (10 ⁻¹⁹ J)
Hα	Red	656.3	3.03
H _β	Teal	486.1	4.09
Η _γ	Violet	434.0	4.58